
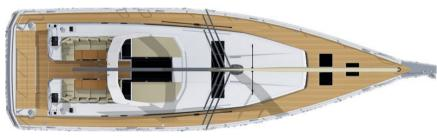
Oceanis Jackt 62





Oceanis Gacht 62









General	specifications
Colloidi	opoomoutono

 Overall Length (L.O.A) max 	19,16 m	62'10"
Hull length:	18,13 m	59'6"
• L.W.L.:	17,88 m	58'8"
Hull Beam:	5,33 m	17'6"
Deep draft:	2,98 m	9'9"
Deep ballast weight:	5 900 kg	13,004 lbs
Shallow draft:	2,38 m	7'10"
Shallow ballast weight:	6 800 kg	14,987 lbs
Air draft:	27,75 m	91'1"
Light displacement (EC):	26 108 kg	57,542 lbs
Fuel tank capacity:	1 000 L	264 US Gal
Fresh water capacity:	1 060 L	280 US Gal
Engine power (shaft line):	170 HP	170 HP

Standard sails dimensions		
Mainsail (Classic mast):	93 m²	1,001 sq ft
Mainsail (Roller furling mast):	73 m²	786 sq ft
Genoa (106%):	83 m²	893 sq ft
Self-tacking jib:	60 m²	646 sq ft
Asymmetrical spinnaker:	300 m²	3,230 sq ft
• Code 0:	165 m²	1,776 sq ft
Staysail:	36 m²	387 sq ft
•	23,59 m	77'5"
• J	7,21 m	23'8"
• P	23 m	75'6"
• E	7 m	23'

Architects / Designers

- Naval Architect: Berret-Racoupeau Yacht Design
- Design: Andreani Design

EC Certification

- Category A: 12 people Category B: 14 people
- Category C: 16 people



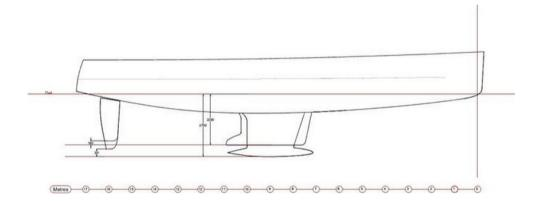


CONSTRUCTION

Design made following European Directive requirements and according to CE certification.

Composition: polyester resin

- · Infused balsa sandwich hull
- · Infused solid laminate base of hull
- · Deck in balsa and fiberglass sandwich covered in "diamond point" type non-slip surface
- Screwed, glued and bolted polyester hull-to-deck joint
- · Cast iron keel fixed with bolts and stainless steel backing plates
- · Twin rudders affixed with stainless steel stock
- White hull



DECK FITTINGS

All the sail trim of the Oceanis 62 is brought back to the helm stations.

Teak with black caulking

Rigging

- Traditional ⁹/₁₀ths tapered anodized aluminum mast deck-stepped 3 sets of swept back spreaders, steaming light
- Folding mast steps
- Anodized aluminum boom
- · Stainless steel standing rigging
- Split backstay (hydraulic option)
- Rigid boom vang (hydraulic option)
- Genoa furler (electrical option) drum on deck
- 2 Stand-up blocks on mainsheet arch
- 2 Genoa tracks with piston adjusted traveller cars 2 genoa sheet turning blocks
- Complete running rigging:
- 2:1 Dyneema purchase mainsail halyard
- Dyneema genoa halyard on tensioning rail
- Boom topping lift
- Mainsheet
- 2 Genoa sheets (2 single-line reef 1 dual-line reef)
- 9 Clutches (2 as an option for staysail halvard and spinnaker halvard)
- 2 rope tail bags
- Preparation for downwind sail rigging (asymmetrical spinnaker Code 0)
- 2 Flag halyards





Sails

- Dacron furling genoa, double thickness with UV protection strip
- · Fully-battened Dacron mainsail with logo, double thickness
- · Lazy Jack System and Lazy bag in Natural color

Winches

(accessible from each helm station)

- 2 Electric genoa sheet winches (Code 0 / spinnaker) self tailing 70.2 STC
- 1 Starboard manual maneuver winch 46.2 STC
- 1 Port electric primary winch (H50.2 STECH)
- 2 Speedgrip winch handles
- · 2 Winch handle holders

Mooring - anchoring gear

- Stainless steel bow sprit with single stem roller, Tack for asymmetrical spinnaker or Code 0
- · Self-draining chain locker
- · Lockable access panel to the chain locker in the sail locker
- 24 V 2 000 W vertical electric windlass Remote control
- · Windlass control with chain counter in cockpit
- 8 aluminum mooring cleats (400 mm / 1'4")

Fore sail locker

- Access through deck hatch (T70), Passage width: 62 cm / 2'
- · Stainless steel ladder
- · Locker fitted with stowage designed for lines, fenders, cushions, sails, etc.
- · Direct access to the anchor well, Panel: T44

Safety on deck

- 1 Stainless steel pulpit in 2 parts, open at the bow (750 mm 28 mm diameter)
- 2 Stainless steel aft pushpits (750 mm 28 mm diameter)
- 1 Ring lifebuoy bracket
- 1 Ensign Mount
- Triple life lines and stainless steel stanchions (Height: 750 mm) side boarding gate on either side
- · 4 Stainless steel handrails on deck:
- 2 on the coachroof
- 2 each side of the forward sun pad
- 4 Stainless steel handrails on fixed arch





Cockpit

- · Self-bailing cockpit, natural solid wood decked
- · Liferaft stowage in locker in the cockpit sole
- · 2 Lockers in under the cockpit seats, Gas locker strut opening
- 1 Locker beside the port helm console
- 1 Gas locker beside the starboard helm console
- · 2 Natural solid wood slatted cockpit benches
- · 2 Helm stations:
- Steering wheel in stainless steel (1100 mm / 3'7" diameter)
- Leather covered
- Steering lock
- Cable transmission system
- Lines locker
- Cup holder
- · Deck plates for tiller system Emergency steering
- Engine throttle and control panel on starboard
- 2 Solid wood cockpit tables with fixed leg (option to convert to sunpad):
- 2 leaves
- Hand rail
- Cup holders under leaves
- · LED lights in cockpit, transom, and forward sun pad
- · Cockpit fridge near the port helm station, 40 L, top opening
- 2 Sunbed mattresses for companionway, Diamante Snow
- PMMA companionway doors & sliding companionway hatch
- 6 Waterproof speakers: 2 Fusion loudspeakers under seats near the companionway,
 2 Fusion loudspeakers at the helm stations, 2 Fusion loudspeakers at the mast foot
- Deck wash with fresh water / sea water

Aft cockpit

- Large stowage locker under aft central seat (optional outside galley module) Gas locker strut opening
- 2 Lifting helm seats for access to the bathing platform steps
- Shore power socket

Aft transom

- · Electric Transom with gas strut, fully opens for direct ocean access
- Doubles as a bathing platform with access steps aft of each helm station
- Access to the tender garage
- Solid wood swim platform
- 1 Built-in stainless steel bathing ladder
- 1 Hot and cold cockpit shower

Tender garage

- 1 Access hatch in the cockpit sole between the 2 helm stations for access without opening aft platform
- Tender garage: 3.49 x 1.70 m / 11'5" x 5'7"
- 3 Lights
- Tender compartment curtain and textile stowage bags
- Inflator / deflator for tender





INTERIOR

Woodwork Alpi Walnut

Rovere Aleve Parquet type laminated floorboards

Neo 05 upholstery with Météor grey piping

Ceiling, hull and bulkheads coated with Météor grey and beige fabric linings

Direct and indirect LED lighting

Companionway

- Headroom: 2,08 m / 6'10"
- · Wooden companionway with 6 molded wood steps
- Météor grey leather sheathed stainless steel companionway handrails

Port salon

- Headroom: 2.06 m / 6'9"
- · L-shaped salon bench seat with armrests
- · Central settee with armrests
- · Central unit with built-in bar
- · Salon table with fixed legs
- · Open storage compartment along the hull Storage space under seats and sofa
- · 1 panoramic skylight with blackout blinds / mosquito screen forward
- 3 large hull portholes with blackout blinds
- 1 Fixed coachroof side window with pleated blind (manual)
- · 1 Fixed coachroof side window with blind
- · 1 opening porthole in side window
- · Météor grey mast cover, built-in bookshelf, LED strip
- 3 LED reading lights
- 11 LED ceiling lights
- 1 LED strip lights under upper lockers
- 1 110 V Power outlet

Chart table (portside)

- Opening lid glove boxes storage Molded wood fiddle with Météor leather sheathed stainless steel railing
- Swivelling navigator seat
- · Electrical panel with all on-board functions, back-lit
- Navigation instrument panel (optional instruments)
- · 1 coachroof window
- · 2 USB charging sockets
- 1 LED reading light
- · 3 LED ceiling lights
- 1 110 V Power outlet
- Atoll player + Bose interior loudspeakers + 24/12V inverter (50 Amp)





Galley

- Headroom: 2.06 m / 6'9"
- · 2 Météor leather sheathed stainless steel handrails
- · Oven / broiler / 3 burner stove on stainless steel Luxe mounting (retractable top and front)
- · Cupboard and drawers for pans and lids
- · Compartmental bins
- 1 Lower unit 1 Shelving
- · Lacquered upper units
- · Corian Deep Mink counter-top with built-in fiddles
- Large rectangular stainless steel sink, with hot/cold water faucet (2 covers in Corian)
- · Freshwater filter
- 3 Hull portholes with blackout blinds
- 1 Fixed coachroof side window with pleated blind (manual)
- 5 LED ceiling lights
- 1 LED strip light under upper lockers
- 2 x 2 110V Sockets

Galley passageway

- 1 Stainless steel fridge:
- Upper: 157 L front opening fridge
- Lower: 1 80 L icebox drawe, 1 64 L fridge drawer
- 1 Bottle storage under floor
- 1 LED ceiling light

Technical locker

- · Near the aft starboard cabin entrance
- Access to all the circuit breakers and electrical panel + generator room
- · 3 LED ceiling lights

Starboard area at the bottom of the companionway

· 1 oilskins locker + shelf with fiddle



Oceanis (gacht 62

Owner's cabin

- Headroom: 2.11 m / 6'11"
- Central double bed (2,05 x 1,72 m / 6'9" x 5'8" head forward) slatted bed base marine mattress (thickness: 120 mm / 5") - Padded bed headboard
- Shelving unit drawers glove boxes 2 drawers under the bed
- · Opening of the bed assisted by gas strut for technical equipment under the bed
- to starboard; wardrobe, cupboard, shoe cabinet to port; hanging locker
- · Large mirror on entrance bulkhead
- · 2 Hull portholes with Roman blackout blinds
- 2 Opening deck hatches with blackout blinds / mosquito screens
- · 4 Fixed coachroof windows with curtains
- · Indirect lighting
- · 5 LED ceiling lights
- · 2 LED reading lights, 2 reading lights
- · 1 LED strip lights under upper lockers
- 1 Dorade
- 1 110 V Power outlet, 4 USB sockets

A furnishing option may be added against the entrance bulkhead: Sideboard, or Desk with seat, or Sofa.

Forward owner's head compartment

- Headroom: 2.21 m / 7'3"
- Private head en-suite from forward cabin
- Separate shower: molded shower tray mixing tap hot/cold water shower door
- · Teak slatted seat and shower flooring
- Electric toilet Tecma (fresh water / Sea water)
- 1 Integrated basin Counter-top in Corian Deep Mink mixing tap hot/cold water
- 2 Mirrors
- · Toilet accessories towel rail hook
- · Cupboard units shelving unit
- 1 Opening deck hatch with blackout blinds / mosquito screen
- 1 Fixed translucent coachroof window
- · 1 Hull port with blackout blind
- · 3 LED ceiling lights
- 1 LED strip light under mirrors
- 1 110 V Power outlet
- 1 Dorade





Port aft cabin

- Headroom: 1.91 m / 6'3"
- 1 Double bed (2,04 x 1,40 m / 6'8" x 4'7") slatted bed base marine mattress (thickness: 120 mm / 5") Padded bed headboard
- Hanging locker Shelving unit Drawer under the bed
- 1 Opening porthole on cockpit with blackout curtain
- 1 Opening porthole to coachroof with blackout blind
- 3 Hull portholes, 1 with a blackout curtain
- Light tunnel with 2 fixed windows, stowage compartment, technical access hatch and blackout blind
- 3 LED ceiling lights
- · 2 LED reading lights
- · 1 LED strip light in ceiling
- 1 110 V Power outlet. 2 USB sockets

Aft port head compartment

- Headroom: 2.15 m / 7'1"
- Private heads en-suite from the port side cabin + access through salon
- · Separate shower: molded shower tray mixing tap hot/cold water shower door
- Teak slatted seat and shower flooring
- Electric toilet Tecma (fresh water / Sea water)
- 1 Sink Counter-top in Corian Deep Mink mixing tap hot/cold water
- 2 Mirrors
- Toilet accessories towel rail hook
- · Cupboard units shelving unit
- 1 Opening coachroof port with blackout blind
- 1 Hull port with blind
- 3 LED ceiling lights
- 1 LED strip light under mirrors
- 1 110 V Power outlet



Oceanis (Jacht 62

Starboard aft cabin

- Headroom: 1.91 m / 6'3"
- 1 Double bed (2,04 x 1,40 m / 6'8'' x 4'7") slatted bed base marine mattress (thickness: 120 mm / 5") - Padded bed headboard
- · Hanging locker shelving unit drawer under the bed
- 1 Opening porthole on cockpit with blackout curtain
- 1 Opening porthole to coachroof with blackout blind
- 3 Hull portholes, 1 with a blackout curtain
- Light tunnel with 1 fixed windows, stowage compartment, technical access hatch and blackout blind
- · 3 LED ceiling lights
- 2 LED reading lights
- 1 LED strip light in ceiling
- 1 110 V Power outlet, 2 USB sockets

Aft starboard head compartment

- Headroom: 2,15 m / 7'1"
- · Private head compartment accessible from starboard aft cabin
- Separate shower: molded shower tray mixing tap hot/cold water shower door
- · Teak slatted seat and shower flooring
- Electric toilet Tecma (fresh water / Sea water)
- 1 Rigid sewage tank (80 L / 21 US Gal)
- 1 Sink Counter-top in Corian Deep Mink mixing tap hot/cold water
- 2 Mirrors
- Toilet accessories towel rail hook
- · Cupboard units shelving unit
- 1 Opening coachroof port
- 1 Hull port with blind
- 3 LED ceiling lights
- 1 LED strip light under mirrors
- 1 110 V Power outlet

Side cabin: Bunk beds

- Headroom: 2.15 m / 7'1"
- Bunk beds marine mattress
- · Shelving unit
- · Full height hanging locker
- · Storage under the floor
- · 1 Opening coachroof port with blackout blind
- 1 Hull port with blind
- · 3 LED ceiling lights
- · 2 LED reading lights
- 1 110 V Power outlet









ELECTRICITY

- 12 V Circuit
- 24 V Circuit
- 110 V Circuit
- Ducts with mouse lines for threading cables of electrics or navigation electronics optional extras
- 1 110 V electrical panel: breaker voltmeter
- 1 24 V electrical panel: breaker voltmeter water gauge fuel gauge 24 v charging current and consumption current measurement
- · Compartment for fitting electrical controls in starboard technical area
- Ship Control technology control numerous functions from the navigation screens (or from a tablet or smartphone using a dedicated app):
- Anchoring and masthead navigation lights
- Boom and spreader lights (optional), underwater spotlights (optional)
- Courtesy light in cockpit
- Direct lighting
- Deck searchlight
- Inverter
- Fridge
- Water unit
- Bilge pumps
- Air conditioning (Option)
- Generator (Option)
- Audio
- Tank monitoring
- Battery monitoring

12 V Circuit (engine use)

- Standard equipment:
- 1 Engine battery (12 V 140 Amp)
- · Battery switch (from the port side aft cabin)
- 1 Battery charger (12 V 25 Amp) in starboard technical area

24 V Circuit

- Standard equipment: electric windlass pumps navigation lights lighting refrigeration units
- 1 Service 24V battery set 560 Amp AGM (12 V 8 x 140 Amp batteries)
- Battery switch (from the port side aft cabin)
- Load balancer (24 V) in starboard technical area
- 2 Battery chargers (24 V 60 Amp) in starboard technical area

110 V Circuit

- · Standard equipment: 110V Sockets water heater
- 110V Sockets:

Forward cabin x 1, Forward head x 1, Port salon x 1, Galley x 4, Chart table x 1, Port aft cabin x 1, Aft port head compartment x 1, Starboard aft cabin x 1, Aft starboard head compartment x 1

Lights

- Dimmer switch
- · LED interior lights: overhead lights, reading lights
- LED courtesy lights: under the companionway steps, in the hanging lockers
- · Outside lighting:
- LED: courtesy light in cockpit
- Standard bulb: deck light at mid mast
- LED navigation lights control from the chart table
- 1 LED all horizon mast head light
- 1 LED mid-mast automatic top ligh
- 1 LED stern light on aft starboard pulpit





ENGINE

- Yanmar Engine: 170 HP, 6 cylinders, propeller shaft
- Engine electrical control and switchboard at the starboard helm (dual controls on port side option)
- Bow thruster
- Engine compartment: foam soundproofing: 40 mm ventilation: 4 air intakes & 2 air extractors
- 1 Alternator (12 V 150 Amp)
- 1 Alternator (24 V 90 Amp)
- 3 Fuel tanks (2 x 230 L + 1 x 540 L / 2 x 61 US Gal + 1 x 143 US Gal) Electronic gauge 3 Deck fillers Tank selection with "1/4 turn" by-pass valves
- Filters: Sea water Diesel Water separator
- 3 folding blades propeller
- · Access to the engine compartment: Companionway (gas locker strut opening) & starboard machinery compartment

PLUMBING

- 4 rotomolded freshwater tanks (1 x 400 L + 3 x 200 L / 1 x 106 US Gal + 3 x 53 US Gal) 4 Deck fillers Tank selection with "1/4 turn" by-pass valves
- Waterpressure system expansion tank inline filter
- 60 L Electric water heater (16 US Gal)
- 1 Rigid 80 L / 21 US Gal black water holding tank for each WC
- Automatic electric shower drain pumps time delay
- 2 Electric bilge pumps 1 manual bilge pump

GAS

- · Gas bottle locker in cockpit
- · Regulator and solonoid
- · Gas leak detector





ELECTRONICS PACKS: B&G

Coastal Pack

- · Port and starboard helm stations:
- 1 Polyester support for navigation instruments on stainless steel foot, 2 Built-in stainless steel handrails
- 1 Multifunction Zeus³ 12" wide wireless screen (GPS, Chart plotter, Chart reader -Cartography Navionics Silver included)
- 1 Graphic H5000 display
- H5000 unit (Vessel Management Unit, Log, Speedometer, Temperature, Windvane, Anemometer)
- · PC interface

Autopilot Pack

- H5000 auto pilot with control at the 2 steering positions
- · WR 10 Wireless autopilot remote control

BLUE WATER PACK (Incompatible with option Self-tacking jib)

- B&G Electronic
- Coastal Pack
- Offshore Pack
- Autopilot Pack
- 4G Radar
- Chart table: Fixed RS90 VHF. AIS receiver + 2 H50 handsets
- AIS 500 transceiver
- Forward Scan Sensor (Forward underwater vision)
- Asymmetrical spinnaker rigging + Code 0 rigging
- · Electric genoa furling system
- · Genoa sheet track leads adjustable from the cockpit
- Starboard electric coachroof winch (H50.2 STCEH), replacing the manual winch
- Complete mooring/anchoring kit (Delta 40 kg stainless steel anchor, 100m chains, 10 Fenders)
- Telescopic hydraulic gangway
- Diamante Snow exterior upholstery (Cockpit benches, forward sun deck and aft sun deck)
- · 21 kVA Generator with automatic switch off
- Microwave oven
- Chilled water air conditioning especially for high temperatures (48 000 BTU)
- · Yacht Case Tableware

Offshore Pack

- Chart table: 1 Multifunction 16" screen (GPS, Chart plotter, Chart reader Cartography Navionics Silver included)
- Remote Keyboard B&G ZC2-Series
- Black Box





EXTERIOR OPTIONS & NAVIGATION ELECTRONICS

Rigging

- Anodized furling mast with Hydranet Mainsail and Genoa**
- Black or white lacquered mast with in-mast furling, with Hydranet mainsail and genoa**
- Classic white or black lacquered mast with canoe boom and hydraulic boom vang
- Carbon mast
- In-boom furling
- · Hydraulic boom vang for standard classic aluminum mast
- · Electric genoa furling system
- Asymmetrical spinnaker rigging + Code 0 rigging
- · Self-tacking jib hardware
- Self-tacking staysail rigging
- Hvdraulic backstav*
- · Genoa sheet track leads adjustable from the cockpit
- LED spreader lighting on all levels, matching the mast finishing
- Flag halvards
- * Except on mast with in-mast furling
- ** no hydraulic boom vang or canoe boom with self-furling masts

Sails

- Hydranet tri-radial cut mainsail and genoa, for classic mast (instead of standard)
- Laminated Mylar/Taffetas (Code 0) with furling drum
- Hydranet self-tacking jib (replacing genoa). Compatible with traditional mast and mast with in-mast furling
- Hydranet self-tacking staysail with manual furling + fixed forestay
- Hydranet self-tacking staysail with electric furling + fixed forestay

Winches

- 1 Starboard electric coachroof winch (H50.2 STCEH), replacing the manual winch
- 1 Rewind maneuvering electric winch on port side (H46.2 STCEH)

Hull - Deck

- Short ballast
- · Pearl grey or grey blue hull
- · Metallic hull paint
- · Black sticker on mainsail arch
- · Sunshade (Roof), Charcoal Grey
- · Slatted solid wood on coachroof
- Solid wood slatted side decks.
- · Stern thruster
- · Retractable aluminum cleats replacing the standard ones
- Side access ladders
- · Rope cutter
- Underwater lights (x 4)
- Telescopic hydraulic gangway + 2 Remote controls
- Complete mooring/anchoring kit (Delta 40 kg stainless steel anchor, 100m chains, 10 fenders)

Tender garage

- · Rollers in the garage door
- Williams Tender (2,85 m / 9'4")

Cockpit

- Outside kitchen: Electric gas griddle + Sink + 1 Secret (popup) LED lighting
- · Black or white composite steering wheels
- Carbon steering wheels
- · Hard top, canvas opening roof, built-in lighting
- · Rigid windscreen
- Sprayhood for rigid windscreen + grey Sunworker curtain
- · Luxe Coachroof sprayhood, Charcoal Piqué
- Grey PVC wheel covers
- · Bimini Luxe, Charcoal Piqué (with shade sides)
- Complete Luxe bimini closing (sides and aft closing), Charcoal Piqué
- Cockpit cove (wintering awning)
- Grev PVC cockpit table cover
- Cockpit upholstery + Diamante Snow aft sun mattress
- Diamante Snow Sun mattress forward
- Thruster controls at the helm station: bow or stern to starboard, or bow and stern at 2 helm stations
- 2nd engine control at the port helm station
- Electric legs for cockpit tables + table cover
- Cockpit tables with extension leaf + covers (grey PVC) + electric pedestral
- · Sunbed for cockpit table on electric feet
- Shore freshwater supply

Navigation electronics: B&G

- 4G Radar
- Chart table: Fixed RS90 VHF, AIS receiver + 2 H50 handsets
- 2 Repeater mast H5000
- · AIS 500 transceiver
- Forward Scan Sensor (Forward underwater vision)



Oceanis (galt 62

INTERIOR OPTIONS

Layout versions

- · Owner's cabin:
- 2 furnishing variations: sideboard or sofa
- Starboard side cabin: 2 bunk beds (instead of heads)
- Forepeak cabin (in place of the sail locker), 1 Single bed:
- Access through T70 deck hatch (with mosquito screen/blind)
- Headroom: 1.92 m / 6'4"
- Stainless steel ladder, Solid wood steps
- 1 Bed (1,96 x 0,72 m 0,43 m / 6'5" x 2'4" 1'5") foam mattress PVC cover
- Storage locker Cupboard
- Manual toilet + 50 L / 13 US Gal rigid holding tank sink shower head mixer tap (hot/cold water) shower tray
- 1 110 V Power outlet, 2 LED ceiling lights, 2 LED reading lights
- · Forepeak cabin, 2 Bunk beds

Ambiant

- Interior woodwork: Brushed Alpi oak Brown oak laminated floors
- Interior upholstery:
- Macadamia (+ grey Météor piping)
- Accent Grey Taupe (+ grey Météor piping)
- Leather
- Ultra Leather
- Nubuck
- · Luxe doors with leather covering
- · Luxe folding salon table with electric legs
- · Pure Ebony or Soft Natural carpet
- Electric blinds for side glazing in the salon

Multimedia

- pre-wiring LED 32" TV on lifting system in the salon
- LED 32" TV fixed in owner's cabin Atoll stereo (Bluetooth, USB), External HDMI socket





Domestic appliances

- All-electric galley
- Microwave oven
- Dishwasher 6 people
- · Washer / dryer
- · Ice maker
- · Temperate wine cellar for 23 bottles, glass door
- Galley: electric pump (sea water)

On board comfort equipment

- Central vacuum system
- Electronic safe (Forward cabin)
- Inverter (2 000 VA)
- 21 kVA Generator with automatic switch off
- Water maker (100 L/h / 26 US Gal/hour)
- Water heater system
- Chilled water air conditioning especially for high temperatures (48000 BTU)
- Chilled water air conditioning for temperate climates
- · Fans, in salon and cabins
- Heating connection in forepeak cabin
- · Air conditioning connection in forepeak cabin